

Channel Drain Solutions

Suitable for a wide range of applications including changing rooms, shower areas, spas, kitchens, laboratories, veterinary surgeries and other areas that require drainage, Howe Green's range of channel drains offer durability and performance.

Suitable for a wide variety of floor types, manufactured from corrosion resistant stainless steel and come with a choice of grate finish to suit most applications. Available with level or sloping channels, they are supported by outlets and junctions to provide a complete channel drain solution.

Features

- Channels can be fitted into most types of floor finish e.g. ceramic tiles or resin.
- Normally fabricated from austenitic grade 304 stainless steel, however 316 grade is also available if required.
- Standard 50,60,75 or 110mmØ spigot outlet.
- Choice of grating design for HG100 or "slot" finish HG200.
- Constant invert or variable inverts avaiable.
- Channels can be manufactured to suit specific layout requirements.

Typical floor finishes

Ceramic floor tiles, resin finishes.



Performance

Up to 1.5 tonne pneumatic wheel load.



Grating Options for HG100

Shower grating with 20x5mm slots, locked down gratings.



Fine linear grating with 1.5mm bars and 5mm spacing between, locked down gratings.



Anti-slip ladder grating with 1.5mm bars and 11.5mm spacing between, locked down gratings.



Polymer grating with 8mm wide slots, locked down gratings.



www.howegreen.co.uk

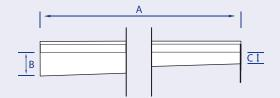
Tel: + 44 (0)1920 463230

HG100 Channels

can either be supplied with level or sloping invert

Channels with sloping invert





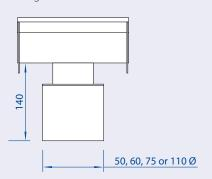
A - Maximum 2475mm

A – Maximum 2475mm

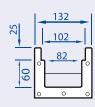
- B Min 25mm Max 75mm
- C Min 25mm Max 75mm

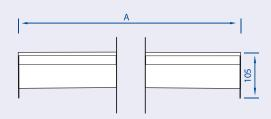
Outlets

Standard outlet sections are 200mm long but can be custom made.



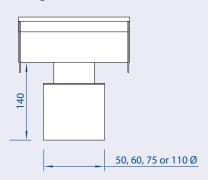
Standard channel units for level invert





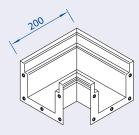
Outlets

Outlets can be placed in any position along the run.

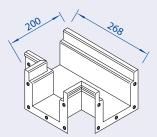


Junctions

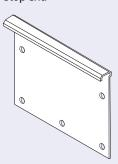
90⁰ bend







Stop end



Overview

The HG100 linear drainage channel is available in modular form to suit most site situations including both level or sloping invert. It is also available as a made to measure system to suit specific requirements

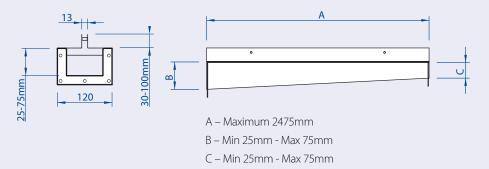
It is available in either 304 or 316 austenitic stainless steel. The system provides an easy to clean, hygienic solution. As it is produced from stainless steel it is also 100% recyclable and requires little maintenance.



HG200 Slot Drain

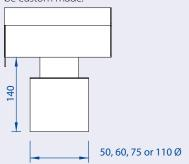
can either be supplied with level or sloping invert

Slot Drains with sloping invert

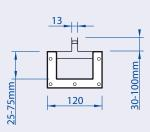


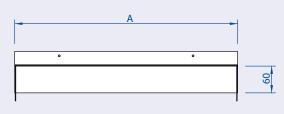
Outlets

Standard outlet sections with recessed lid for rodding are 200mm long but can be custom made.



Standard slot drain units for level invert

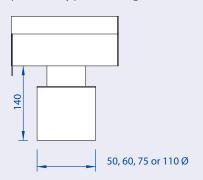




A – Maximum 2475mm

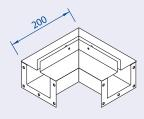
Outlets

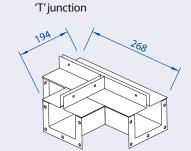
Outlets and rodding points can be placed in any position along the run.



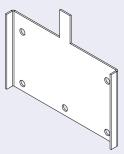
Junctions

90° bend





Stop end



Overview

The HG200 slot drain is available in modular form to suit most site situations including both level or sloping invert. It is also available as a made to measure system to suit specific requirements.

It is available in either 304 or 316 austenitic stainless steel. The system provides an easy to clean, hygienic solution. As it is produced from stainless steel it is also 100% recyclable and requires little maintenance.



www.howegreen.co.uk

Tel: + 44 (0)1920 463230

Howe Green Services

Floors



- Available in any size to fit exact requirements
- Flush fit to eliminate possibility of trip hazard
- High performance tamper proof seals resist dirt and water ingress
- Available for hard or flexible flooring
- 1 hour to 3 hour fire rating to BS 476: Part 20:1987
- Available in choice of finishes including aluminum, stainless steel or brass as well as Colouredge PVC edges
- Choice of weight allowance from pedestrian traffic to cars and light delivery vehicles

Walls



- Available in any size to fit exact requirements
- Suitable for a variety of wall applications and finishes
- Manufactured from mild steel electro-galvanised sections, high performance stainless steel, or aluminium/gypsum board construction
- 1 hour fire rating to BS 476: Part 20:1987
- Unique concealed hinge and fitted with a push pull / security lock to eliminate tampering
- Outer frames can incorporate a plaster bead or picture frame surround

Ceilings



- Available in any size to fit exact requirements
- Manufactured from mild steel electro-galvanised sections, high performance stainless steel, or aluminium/gypsum board construction
- 1 hour fire rating to BS 476: Part 20:1987
- Can be fitted with budget, or security locks

Howe Green Limited Marsh Lane Ware Hertfordshire SG12 9QQ U.K.

Tel: + 44 (0)1920 463230 Fax: +44 (0) 1920 463231 Email: enquiry@howegreen.co.uk Website: www.howegreen.co.uk

